# **Beginning Letters**

Say the name of the object and color the letter it begins with.




# **Beginning Letters**

Say the name of the object and color the letter it begins with.




## Shadow Matching

Draw a line between each spooky element and it's shadow.

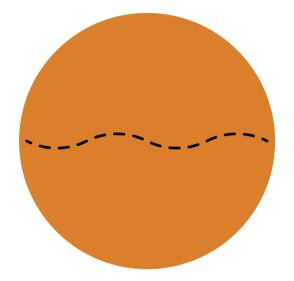



Save all worksheets, then cut and paste images here to decorate a haunted house.

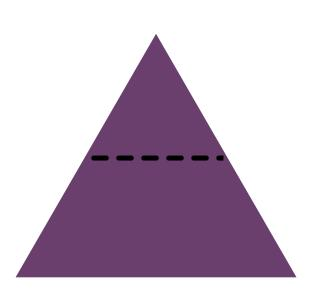





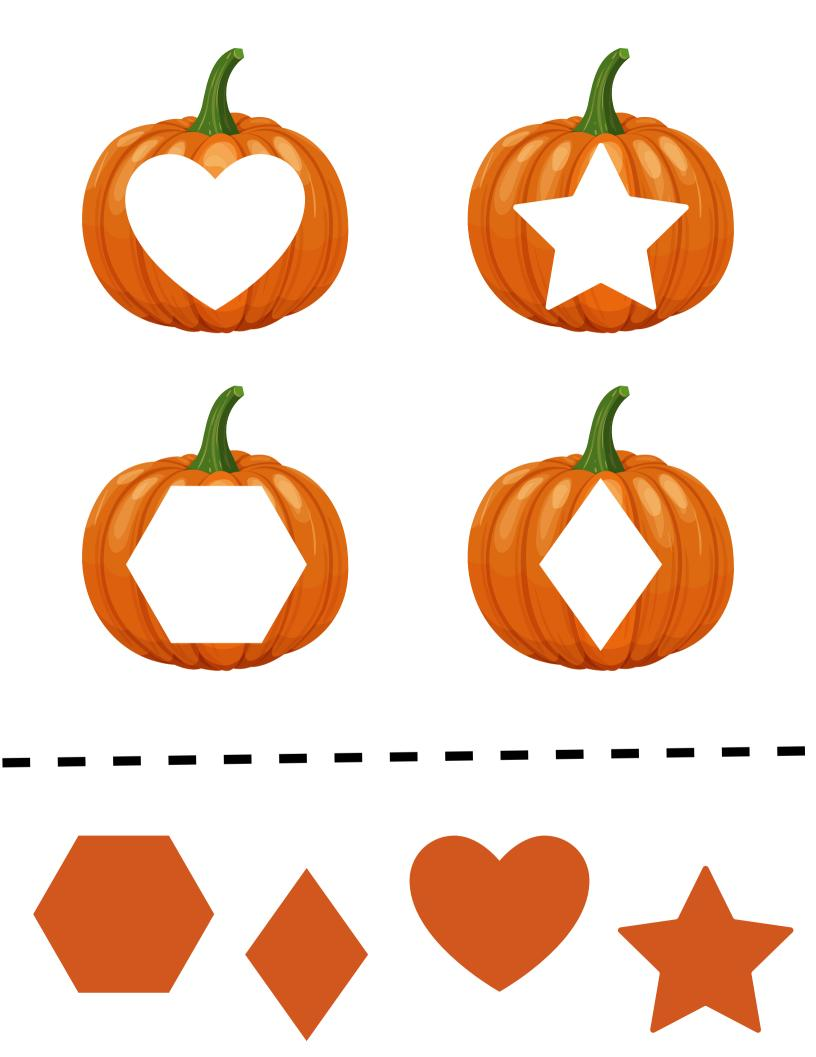
Have child cut on the dotted lines to make the shapes into puzzle pieces, and then glue them together on a separate piece of paper.
















Have child color the pumpkin and cut out face pieces then create their own jacko'-lantern with glue. Note: Be sure to color jack-o'-lantern teeth






Cut out the circles and glue them over the holes  $% \left( {{{\bf{U}}_{{{\bf{U}}}}}} \right)$ 



#### **Poisoned Alphabet Soup**


This is a 2-in-1 Activity. Activity #1: Cut out the spoon, show child a flashcard and have them point to the matching letter. Activity #2: Have child search for all the letters and circle them.







Practice writing the alphabet by tracing the letters below.




#### Name:

### Trace the Numbers

### HALLOWEEN COUNTING

Help the witches count their hats. When finished, color the hats.



### Frankenstein Doctor

Help Frankenstein feel better bandage all of his boo boos please be sure to find the right sizes.



## Mummy Dress up

#### Can you help Mummy Matt finish getting dressed



#### Mummy Matt's bandages

Have child cut the mummy bandages then glue them to the mummy

